

# **Product Sampler**

# Table of Contents

Transition Skills Inventory 2 (TSI 2)	
Assessments and transition planning tools for learner	s ages 14–22 years
• •	<u>9</u>
Digital Resource Library containing activities and less	on plans for transitioning to adult life
Inventory of Early Development III (IED III)	
Assess and monitor progress on developmental criter	ia from birth through developmental age 8
Inventory of Early Development III (IED III)	Standardized <u>19</u>
Assess children ages birth to 7 to compare performan	
Professional Learning	
Ordering and Pricing Information	
Prior Editions Ordering and Pricing Informa	ation <u>25</u>
	BRIGANCE BRIGANCE
	Transition Skills Inventory 2
	2000
urriculum Associates, LLC. All rights reserved.   03/24 0K   2294425	and the second s



# Transition Skills Inventory 2 (TSI 2) Second Edition!

Support the individual transition needs of learners ages 14–22 and set measurable, student-centered transition goals.

- Choose from 100 developmentally appropriate assessments for a wide range of student abilities.
- · Build self-determination and self-advocacy skills.
- Develop transition goals and IEP objectives.
- Monitor and track progress for each student over time with the **TSI 2 Record Book**.

#### Get started with the TSI 2 Kit for **\$319**:

- Transition Skills Inventory 2
- 20 Record Books
- See <u>page 24</u> for more pricing information.

Use your TSI 2 with the TSA 2 for a comprehensive solution for meeting Individuals with Disabilities Education Act (IDEA) requirements for transition services. For information on the **TSA 2**, see <u>page 9</u>.

# A broad range of knowledge and skills important for a successful transition into adult life, including skill areas identified by IDEA guidelines for Indicator 13

#### **Extensive content includes:**

- 1 Postsecondary Pathway assessments that focus on self-determination, communication, and organizational skills
- 2 Assessments related to seeking and maintaining employment
- 3 Assessments to give insight into a student's ability to live independently
- 4 Assessments focused on awareness of community resources and aspects of active citizenship
- **5** Academic coverage assessing **proficiency and areas of possible growth**

	le l	Page
ble of Contents—Assessments	iv 3 INDEPENDENT LIVING	
TRODUCTION	F HEALTH AND SAFETY	
troduction to the Transition Skills Inventory 2		
Overview	iii 🔰 🛛 🔤 👘 👘	
How the TSI 2 Supports Your Program	X H FOOD	199
ep-by-Step Assessment Procedures	I HOUSING	237
Step 1: Before Evaluation		
Step 2: During Evaluation		
Step 3: After Evaluation	vi 4 COMMUNITY PARTICIPATION	
ccommodating Students		273
Students who are Bilingual or Non-English Speaking		280
Students with Exceptionalities xvi	M RECREATION AND CITIZENSHIP	
POSTSECONDARY PATHWAYS	N COMMUNITY SIGNS	
A SELF-DETERMINATION		
3 COMMUNICATION	0 5 ACADEMICS	
ORGANIZATIONAL SKILLS	2 O READING GRADE PLACEMENT	
	P MATHEMATICS	357
EMPLOYMENT		
D JOB-SEEKING SKILLS 5		
TECHNOLOGY 11	0 Appendix A—History Appendix B—References	
	Appendix 6—References	

ISECONDARY PATHWAYS	ORGANIZATIONAL SKILLS	EMPLOYMENT	
ELF-DETERMINATION C		D JOB-SEEKING SKILLS	E TECHNOLOGY
	A Constructional Skills Rating Scale	Assessments	Assessments
	C-1 Organizational Skills Rating Scale	D-1 Work-Related Attitudes Rating Scale	E-1 Identifying Computer Parts 111
Identifying Interests	C-2 Time	D-2         Job Interview         58           D-3         Job Interview Rating Scale         60	E-2 Using a Computer
3         Identifying Preferences         6           4         Advocating for Self and Needs         8	C-4 Using a Calendar	D-4 Understanding Pre-Employment Vocabulary	E-3 Using a Mobile Device
5 Developing a Vision for the Future 11	Incher/Parent Rating Scale	D-5 Understanding Language Found on Employment Forms 62	E-5 Using Social Media 122
5 Setting Goals	C-1a Organizational Skills Rating Scale - Teacher/Parent 52	D-6 Understanding Job-Related Action Words	Supplemental Skill Lists
emental Skill Lists	oplemental Skill Lists	D-8 Understanding a Resume	
		D-9 Completing an Employment Application	
OMMUNICATION		D-10 Completing Employment Eligibility Verification (Form I-9) 76 D-11 Job Requirements Rating Scale	
sments		D-12 Work Experience Rating Scale	
1         General Speaking Skills         21           2         Listening Skills Rating Scale         23		Teacher/Parent Rating Scales	
2         Listening Skills Rating Scale         23           3         Speaking Skills Rating Scale         24		D-1a Work-Related Attitudes Rating Scale - Teacher/Parent	
4 Soft Skills Rating Scale		D-3a Job Interview Rating Scale - Interviewer 82	
5 Basic Phone Skills		D-11a Job Requirements Rating Scale - Teacher/Parent	
6 Communicating Personal Data		D-12a Work Experience Rating Scale - Supervisor	
er/Parent Rating Scales		Supplemental Skill Lists	
er/Parent Rating Scales 2a Listening Skills Rating Scale - Teacher/Parent			
3a Speaking Skills Rating Scale - Teacher/Parent			
4a Soft Skills Rating Scale - Teacher/Parent		COMMUNITY PARTICIPATION	ACADEMICS
emental Skill Lists		K LIVING IN COMMUNITY	O READING GRADE PLACEMENT
		Assessments	Assessments
		K-1 Social Awareness Rating Scale	
		K-2 Relationship Skills Rating Scale	175 O-2 Vocabulary Grade-Placement Test
		K-3 Self-Management Rating Scale	O-3 Reading Comprehension Grade-Placement Test
INDEPENDENT LIVING		Teacher/Parent Rating Scales K-1a Social Awareness Rating Scale - Teacher/Parent K-2a Relationship Skills Rating Scale -	P MATHEMATICS
F HEALTH AND SAFETY	H FOOD	K-1a Social Awareness Rating Scale - Teacher/Parent	
Assessments	Assessments	K-3a Self-Management Rating Scale - Teacher/Parent	P-1 Computing with Whole Numbers
F-1         Identifying External Body Parts         128           F-2         Understanding Parts of Body Systems         132	H-1 Matching Food Words and Pictures	K-3a       Self-Management Rating Scale - Teacher/Parent       2         L       COMMUNITY AGENCIES         Assessments       2         L-1       Identifying Community Agencies       2         L-2       Completing an Application for Services       2         L-3       Gathering Required Documents       2         L-4       Inquiring About Services by Phone       2	P-2 Computing with Fractions and Decimals
F-3 Understanding Parts of the Reproductive	H-2         Reading Food Words         202           H-3         Sorting Foods into Categories         205		P-3 Problem Solving
Systems	H-4 Shopping and Food Safety 207	S / Assessments L-1 Identifying Community Agencies	Supplemental Skill Lists
F-4 Understanding Words for Injuries and Symptoms	H-5         Restaurant Skills         210           H-6         Understanding Food Labels         212           H-7         Understanding Cooking Words         215	L-2 Completing an Application for Services	84
and Conditions	H-6 Understanding Food Labels	L-3 Gathering Required Documents	86
F-6 Understanding Words for Tests, Treatments,	H-8 Understanding a Recipe	L-4 Inquiring About Services by Phone 2	88
and Medications 143	H-9 Adjusting a Recipe for Different Servings 219	M RECREATION AND CITIZENSHIP	
F-7 Reading and Understanding Medicine Labels 146 F-8 Understanding Effects and Abuse of Substances 148	H-10 Planning a Balanced Diet	Assessments	
F-9 Understanding Sexual Health	H-12 Measuring Food	M-1 Understanding Recreational Facilities	191
F-10 Understanding Tools for Safer Sex 152	H-13 Converting Measurement Units 227	M-2 Understanding Other Community Facilities	94
F-11 Health and Safety Practices Rating Scale 155	Supplemental Skill Lists	M-3 Understanding Civic Roles and Voting	
Teacher/Parent Rating Scale	I HOUSING	Supplemental Skill Lists	99
		N COMMUNITY SIGNS	
F-11a Health and Safety Practices Rating Scale - Teacher/Parent 156	Assessments	Assessments	—
F-11a Health and Safety Practices Rating Scale - Teacher/Parent 156 Supplemental Skill Lists	I-1 Finding Appropriate Housing 220		04
	I-1 Finding Appropriate Housing	N-1 Interpreting Signs with Pictures and Icons	310
Supplemental Skill Lists	I-2 Understanding Housing Rights and Lease Agreements 241	N-2 Reading Signs to Get Around	216
Supplemental Skill Lists	I-2 Understanding Housing Rights and Lease Agreements 241 Supplemental Skill Lists	N-2 Reading Signs to Get Around N-3 Reading Signs to Use Businesses	316
Supplemental Skill Lists         157           G MONEY AND FINANCE           Assessments           G-1         Naming Equivalent Coins and Bills           G-2         Determining the Value of Groups of Coins and Bills           168	I-2 Understanding Housing Rights and Lease Agreements 241 Supplemental Skill Lists	N-2         Reading Signs to Get Around           N-3         Reading Signs to Use Businesses           N-4         Reading Signs at Work           N-5         Reading Safety Signs	316 122 127
Supplemental Skill Lists         157           G MONEY AND FINANCE         Assessments           G-1         Naming Equivalent Coins and Bills         166           G-2         Determining the Value of Groups of Coins and Bills         168           G-3         Interverting Prices         170	I-2 Understanding Housing Rights and Lease Agreements 241 Supplemental Skill Lists	N-2         Reading Signs to Gset Around	216 22 27 33
Supplemental Skill Lists     157       G MONEY AND FINANCE     Assessments       G-1     Naming Equivalent Coins and Bills     166       G-2     Determining the Value of Groups of Coins and Bills     168       G-3     Interpreting Prices     170       G-4     Making Change     174       G-5     Computing Totals for Purchases     176	I-2 Understanding Housing Rights and Lease Agreements 241 Supplemental Skill Lists	N-2         Reading Signs to Get Around           N-3         Reading Signs to Use Businesses           N-4         Reading Signs at Work           N-5         Reading Safety Signs	216 22 27 33
Supplemental Skill Lists     157       G MONEY AND FINANCE     Assessments       G-1     Naming Equivalent Coins and Bills     166       G-2     Determining the Value of Groups of Coins and Bills     168       G-3     Interpreting Prices     170       G-4     Making Change     174       G-5     Computing Totals for Purchases     178       G-6     Determining avings on Purchases     178	I-2 Understanding Housing Rights and Lease Agreements 241 Supplemental Skill Lists	N-2         Reading Signs to Gset Around	216 22 27 33
Supplemental Skill Lists     157       G MONEY AND FINANCE     Assessments       G-1     Naming Equivalent Coins and Bills     166       G-2     Determining the Value of Groups of Coins and Bills     168       G-3     Interpreting Prices     170       G-4     Making Change     174       G-5     Computing Totals for Purchases     176       G-6     Determining Savings on Purchases     178       G-7     Understanding Words on a V-4 Form     179	I-2 Understanding Housing Rights and Lease Agreements 241 Supplemental Skill Lists 243 TRAVEL AND TRANSPORTATION Assessments I-1 Interpreting Traffic Symbols 250 J-2 Understanding Traffic Signs 254 J-3 Planning Car Trips 256 J-4 Using Public Transport 258	N-2         Reading Signs to Gset Around	216 22 27 33
Supplemental Skill Lists     157       G MONEY AND FINANCE     Assessments       G-1     Naming Equivalent Coins and Bills     166       G-2     Determining the Value of Groups of Coins and Bills     168       G-3     Interpreting Prices     170       G-4     Making Change     174       G-5     Computing Totals for Purchases     176       G-6     Determining Savings on Purchases     178       G-7     Understanding Words on a W-4 Form     179	I-2 Understanding Housing Rights and Lease Agreements 241 Supplemental Skill Lists 243 I TRAVEL AND TRANSPORTATION Assessments J-1 Interpreting Traffic Symbols	N-2       Reading Signs to Gset Around       1         N-3       Reading Signs to Use Businesses       1         N-4       Reading Signs at Work       1         N-5       Reading Signs at Work       1         N-6       Reading Signs at Work       1         N-6       Reading Signs at Work       1         N-7       Reading Signs at Work       1         N-6       Reading Warning Labels       1         Supplemental Skill Lists       1	216 22 27 33
Supplemental Skill Lists     157       G MONEY AND FINANCE     Assessments       G-1     Naming Equivalent Coins and Bills     166       G-2     Determining the Value of Groups of Coins and Bills     168       G-3     Interpreting Prices     170       G-4     Making Change     174       G-5     Computing Totals for Purchases     176       G-6     Determining Savings on Purchases     178       G-7     Understanding Words on a V-4 Form     179       G-8     Employment Pay and Benefits Vocabulary     182       G-9     Interpreting Payroll Statements and Paychecks     183       G-10     Calculating Taxes Using a Tax Table     185	I-2 Understanding Housing Rights and Lease Agreements 241 Supplemental Skill Lists 243 TRAVEL AND TRANSPORTATION Assessments I-1 Interpreting Traffic Symbols 250 J-2 Understanding Traffic Signs 254 J-3 Planning Car Trips 256 J-4 Using Public Transport 258	N-2         Reading Signs to Gset Around	116 222 227 333 338
Supplemental Skill Lists     157       G MONEY AND FINANCE     Assessments       G-1     Naming Equivalent Coins and Bills     166       G-2     Determining the Value of Groups of Coins and Bills     168       G-3     Interpreting Prices     170       G-4     Making Change     174       G-5     Computing Totals for Purchases     176       G-6     Determining Savings on Purchases     178       G-7     Understanding Words on a W-4 Form     179       G-8     Employment Pay and Benefits Vocabulary     182       G-9     Interpreting Payroll Statements and Paychecks     183       G-10     Calculating Taxes Using Tax Table     185	I-2 Understanding Housing Rights and Lease Agreements 241 Supplemental Skill Lists 243 I TRAVEL AND TRANSPORTATION Assessments J-1 Interpreting Traffic Symbols	N-2       Reading Signs to Gset Around       1         N-3       Reading Signs to Use Businesses       1         N-4       Reading Signs at Work       1         N-5       Reading Signs at Work       1         N-6       Reading Signs at Work       1         N-6       Reading Signs at Work       1         N-7       Reading Signs at Work       1         N-6       Reading Warning Labels       1         Supplemental Skill Lists       1	116 222 227 333 338
Supplemental Skill Lists       157         G MONEY AND FINANCE         Assessments         G-1       Naming Equivalent Coins and Bills       166         G-2       Determining the Value of Groups of Coins and Bills       168         G-3       Interpreting Prices       170         G-4       Making Change       174         G-5       Computing Totals for Purchases       176         G-6       Determining Savings on Purchases       178         G-7       Understanding Words on a W-4 Form       179         G-8       Employment Pay and Benefits Vocabulary       182         G-9       Interpreting Payroll Statements and Paychecks       183         G-10       Calculating Taxes Using a Tax Table       185         G-11       Budgeting and Banking       186	I-2 Understanding Housing Rights and Lease Agreements 241 Supplemental Skill Lists 243 I TRAVEL AND TRANSPORTATION Assessments J-1 Interpreting Traffic Symbols	N-2       Reading Signs to Gset Around       1         N-3       Reading Signs to Use Businesses       1         N-4       Reading Signs at Work       1         N-5       Reading Signs at Work       1         N-6       Reading Signs at Work       1         N-6       Reading Signs at Work       1         N-7       Reading Signs at Work       1         N-6       Reading Warning Labels       1         Supplemental Skill Lists       1	116 222 227 333 338
Supplemental Skill Lists       157         G MONEY AND FINANCE         Assessments         G-1       Naming Equivalent Coins and Bills       166         G-2       Determining the Value of Groups of Coins and Bills       168         G-3       Interpreting Prices       170         G-4       Making Change       174         G-5       Computing Totals for Purchases       176         G-6       Determining Savings on Purchases       178         G-7       Understanding Words on a W-4 Form       179         G-8       Employment Pay and Benefits Vocabulary       182         G-9       Interpreting Payroll Statements and Paychecks       183         G-10       Calculating Taxes Using Tax Table       185	I-2 Understanding Housing Rights and Lease Agreements 241 Supplemental Skill Lists 243 I TRAVEL AND TRANSPORTATION Assessments J-1 Interpreting Traffic Symbols	N-2       Reading Signs to Gset Around       1         N-3       Reading Signs to Use Businesses       1         N-4       Reading Signs at Work       1         N-5       Reading Signs at Work       1         N-6       Reading Signs at Work       1         N-6       Reading Signs at Work       1         N-7       Reading Signs at Work       1         N-6       Reading Warning Labels       1         Supplemental Skill Lists       1	116 222 227 333 338
Supplemental Skill Lists       157         G MONEY AND FINANCE         Assessments         G-1       Naming Equivalent Coins and Bills       166         G-2       Determining the Value of Groups of Coins and Bills       168         G-3       Interpreting Prices       170         G-4       Making Change       174         G-5       Computing Totals for Purchases       176         G-6       Determining Savings on Purchases       178         G-7       Understanding Words on a V-4 Form       179         G-8       Employment Pay and Benefits Vocabulary       182         G-9       Interpreting Payoull Statements and Paychecks       183         G-10       Calculating Taxes Using a Tax Table       185         G-11       Budgeting and Banking       186	I-2 Understanding Housing Rights and Lease Agreements 241 Supplemental Skill Lists 243 I TRAVEL AND TRANSPORTATION Assessments J-1 Interpreting Traffic Symbols	N-2       Reading Signs to Gset Around       1         N-3       Reading Signs to Use Businesses       1         N-4       Reading Signs at Work       1         N-5       Reading Signs at Work       1         N-6       Reading Signs at Work       1         N-6       Reading Signs at Work       1         N-7       Reading Signs at Work       1         N-6       Reading Warning Labels       1         Supplemental Skill Lists       1	116 222 227 333 338

# TSI 2: Table of Contents

Table of Contents

#### A-4 Advocating for Self and Needs

#### Overview

This assessment focuses on the student's ability to describe their own disability, needs, and rights and to self advocate.

#### SKILL

Understands and explains their disability, their rights, and accommodations they will need in postsecondary pursuits

#### ASSESSMENT METHOD

Verbal Response

MATERIALS None

SCORING INFORMATION Record Book: Page 5

#### NOTE

Refer to the most recent version of the Americans with Disabilities Act and other state/federal laws concerning employees' rights in the workplace.

#### Directions: Verbal Response

Engage the student in a conversation to gauge their understanding of their disability and their needs and rights relative to their disability.

#### Say: I'm going to ask you some questions about your disability, your needs, and your rights.

Use the questions below to guide the conversation. Ask follow-up questions as needed and adapt the questions to meet the needs of the student or assessment situation.

#### 1. Names their disability

- Ask: Can you name your disability?
- 2. Explains the purpose of the IEP or 504 Plan Ask: What is the purpose of your (IEP; 504 Plan)?
- 3. Describes their specific disability
  - Choose the question or questions that are most relevant to the student. Ask: How would you describe your disability to a potential employer?
- Ask: How would you describe your disability to someone in a college disabilities service office?
- Explains assistive technology they use, if applicable Ask: Do you currently use assistive technology? If so, describe the technology and how it helps you.
- 5. Knows how to ask questions pertinent to their needs Ask: If you want to know more about the responsibilities and demands of a (job; class; training program), what would

STUDENT'S NAME: \_\_\_\_\_\_ DATE: \_\_\_\_\_ RATER/RELATIONSHIP:

**DIRECTIONS:** Read each item and think about how it applies to the student. Then place a check ( $\checkmark$ ) in the column on the right that best describes your opinion or rating.

BRIGANCE<sup>®</sup> Transition

(ey	When the student is at work or school, does the student	0	1	2	3
<ul> <li>Never (needs to improve a lot)</li> </ul>	1. get along well with people who supervise them, such as their manager or their teachers?				
= Sometimes (has room for improvement)	<ol> <li>show attentiveness when having a conversation with a co-worker or peer by facing them and using positive body language?</li> </ol>				
! = Usually (needs to improve some)	3. share their opinions and ideas in acceptable and constructive ways?				
<ul> <li>Almost always (does not need to improve)</li> </ul>	4. work well as a member of a team to complete a task?				
	5. listen to what others say, even if they do not agree with them?				
	6. apologize when they make a mistake?				
	7. treat people kindly at work when those people are upset?				
	8. make sure to use appropriate language for work when speaking and writing?				
	9. express gratitude by saying thank you?				
	10. recognize and accept praise from others appropriately?				
	11. recognize and accept negative feedback from others appropriately?				
	12. congratulate others when they have done a good job?				
	13. choose appropriate clothing to wear?				
	14. maintain respect for the personal space of co-workers or peers				
	15. follow the workplace or school rules about their personal phone?				
	16. greet co-workers or peers with a smile each day?				

The TSI 2 **supports each student in determining their own path** after high school, based on their strengths and interests, while building self-advocacy and communication skills.

#### 7. Knows accommodations needed to support their disability in a workplace or postsecondary academic setting

Choose the question or questions that are most relevant to the student. Ask: What accommodations would help you perform

elf-D

- the job duties for a job you are interested in? Ask: What accommodations or supports could help you show what you know in an academic setting?
- Ask: Are there specific devices you could use to help you be successful in (a job; in college)?
- Ask: Are there accessibility features available for technology devices you may use (in college; at work)? If so, what are they? Have you used these features in the past?
- Knows how to advocate effectively
   Ask: How would you describe your needs and
   accommodations to (a potential employer; someone in a college
   disabilities service office)?

9. Understands their rights for services under IDEA and Section 504 Ask: What rights do you have that are guaranteed by your (EP; 504 Plan)?

#### 10 Understands that their rights for services in high school

- r rights for services in a workplace of academic setting (e.g., college) our rights for services (at work; in college)
- han they are in high school?

#### Objective for Writing IEPs

#### By \_\_\_\_\_(date) \_\_\_\_, \_\_\_(student's name) \_\_\_, will (list as appropriate)


- explain the meaning of the IEP or 504 Plan.
   describe their specific disability.
- describe their specific disability.
   explain assistive technology they use.

1. name their disability.

- know how to ask questions pertinent to their needs.
- 6. understand what an accommodation is.
- know accommodations needed to support their disability in a workplace or postsecondary academic setting.
- know how to advocate effectively.
- understand their rights for services under IDEA and Section 504.
- understand that their rights for services in high school differ from their rights for services in a workplace or postsecondary academic setting (e.g., college).

#### Assessments seek to draw insights from the full transition planning team, including the student, their families, and their teachers.

Self-Determination



The student's Record Book is used to **document their performance and note assessment observations**. The Record Book can be shared with all members of the student's transition planning team. Teacher pages are formatted for ease of use with guidance for delivering the assessment.

#### **Enhanced!**

Money and Finance assessments identify students' abilities to budget, manage credit, understand pay and benefits, and more.

<u> </u>	·,·····	column. Write your answer on the line afte	r each question. Look at the EXAMPLE.
		EXAMPLE: Which ad is for an apartment that has a pool	?
NAME:	DATE: EXAMINER:	For rent: Gorgeous 2-story 3BR 2BA home in walkable neighborhood! Easy walk to public park, convenient to interstate. 2. Which Unfurnished except for kitchen appliances	h ad states that the rent includes all of the utilities?
		\$1500/mo. plus utilities. Available March 1.	h ad is for the rental that is MOST likely to be wheelchair accessible?
	s in this list are about job pay and benefits. Each word or phrase in s one of the numbered definitions. Read each word or phrase and	111-555-7098 4. Which	h ad is MOST appropriate for someone who wants to live alone?
find its definition. Wri	te the letter of the word or phrase on the line next to its definition.	2 bed, 2 bath house near College University.	h ad states that the rental is close to shopping?
<ul> <li>a. deductions</li> <li>b. federal withholding tax</li> </ul>	1. amounts of money taken from your pay for Social Security tax, Medicare tax, federal and state income tax, and health insurance	B. private bed/bath! Central A/C, fenced backyard, all new appliances in kitchen. woul Pets ok with deposit. Available immediately. \$615/mo., utilities included     7 If you	u had questions about the house where a roommate is needed, what number d you call?
c. FICA/Social Security tax	2. employee health insurance, sick pay, and vacation pay that is paid for by an employer	(water/sewer, gas, elec, internet/TV). 111-555-1515 would	d you call?
<ul><li>d. benefits</li><li>e. gross income</li></ul>	<ul><li>3. money received by an employee who is laid off due to no fault of the employee</li></ul>	8. Which JUST STARTING OUT? Rent this fully furnished 1 BR, 1 BA apartment! 3rd floor,	h utilities are included in the rent for the house with air conditioning?
<ul><li>f. net income</li><li>g. overtime pay</li></ul>	4. money, owed by the employee to the federal government, that is taken out of the employee's pay and sent to the federal government by the employer	I-1 Finding Appropriate Housi	ng
h. pay period	5. money, paid by employers and their employees to the federal government, that is later paid as income to employees when they retire or become disabled	Overview This assessment focuses on the student's understanding of where to	Directions: Verbal Response Show the student page S-238. Point to the DIRECTIONS and the EXAMPLE, and Say: When you are trying to find an apartment or house, you
<ul> <li>i. salary</li> <li>j. unemployment compensation</li> </ul>	6. the amount of money an employee receives after taxes and deductions have been taken for the employee's paycheck (also called take-home pay)	look and what to look for when seeking housing. SKILL Understands information in ads for housing	may look at housing ads. Read all of the ads in the left column, and then I will ask you some questions. Look at the EXAMPLE. Which ad is for an apartment that has a pool?
	7. another word for pay or wages	ASSESSMENT METHODS  • Verbal Response	Pause for the student's response. (C) Give help understanding the EXAMPLE, if needed. Then
	8. the schedule of time for which you are paid for hours worked, such as every two weeks	Verbar Response     Written Response MATERIALS	Say: Now tell me the answer to each question. Ask each question and pause for the student's response. Ask again, if necessary.
		• Page S-238	1. Which ad states that the rent includes all of the utilities? (B)
	<b>9.</b> extra money paid to employees when they work more than 40 hours per week	OR A copy of page S-238	2. Which ad states that the rental is close to a bus stop? (C)
	<b>10.</b> the total amount of money an employee earns before taxes and deductions	A pencil	<ol> <li>Which ad is for the rental that is MOST likely to be wheelchair accessible? (B)</li> </ol>
	have been taken	SCORING INFORMATION  • Record Book: Page 58	<ol> <li>Which ad is MOST appropriate for someone who wants to live alone? (C)</li> </ol>
		Give credit for each correct response.	5. Which ad states that the rental is close to shopping? (C)
	Possible adaptations, materials	POSSIBLE ADAPTATIONS This assessment may be adapted in many ways to accommodate individual student differences. Possible adaptations include:	<ol> <li>If you had questions about the house where a roommate is needed, what number would you call? (111-555-1515)</li> </ol>
	rossible adaptations, materials	Desdias the basis of aut land to the student	7. If you had questions about the apartment that comes with

NAME:

Possible adaptations, materials needed, and scoring information are provided at point of use.

individual student differences. Possible adaptations include: Reading the housing ads out loud to the student Defining unknown vocabulary words for the student Which trillide a real included.

DATE: \_\_\_\_

all of the ads in the left column, and then answer the questions about the ads in the right

DIRECTIONS: When you are trying to find an apartment or house, you may look at housing ads. Read

EXAMINER:

Using housing ads from a local source
Selecting specific ads and questions consistent with the student's needs and abilities

238 BRIGANCE\* Transition Skills Inventory 2

- If you had questions about the apartment that comes with furniture, what number would you call? (111-555-2694)
- Which utilities are included in the rent for the house with air conditioning? (water, sewer, gas, electricity, internet, tv)
- 9. What is the rent for the house that is available March 1? (\$1500)
- 10. When would the apartment be ready for moving into? (January 1)

I-1 Finding Appropriate Housing

#### **Going Grocery Shopping**

#### Activity 1: Making Wise Food Choices

#### Objective

• Determine foods to eat often, and those to limit or avoid

#### Materials

...

- "Food Frequencies" reproducible
- Store fliers with images of a wide variety of foods
- Distribute the store fliers to students and ask them to circle pictures of at least 10–15 foods. Have them include a variety of food types including fruits, vegetables, grains, proteins, dairy, and snack foods such as chips and cookies.
- 2. Distribute copies of the "Food Frequencies" reproducible. Discuss the terms at the top of the page with students, covering the following points:
  - <u>Calories</u> are units of energy that come from food. Explain to students that calories are like fuel for the body, and it's important to give it the right amount of fuel. Over time, if a person's body takes in as many calories in food as it burns
- <u>Fats</u> help the body grow new cells and absorb nutrients. The two main types of fats are <u>unsaturated fats</u> and <u>saturated fats</u>. Unsaturated fats, found in foods like avocados, nuts, and fish, are helpful for the body. Saturated fats can be found in animal products such as pork, cheese, cream, and butter, or plant products such as palm oil. They are often ingredients in snack foods like cakes and cookies. Saturated fats should be limited, but most are okay to eat sometimes. There is one exception: artificial <u>trans</u> <u>fats</u> and <u>hydrogenated oils</u>, which should be avoided as much as possible, because even in modest amounts they increase the risk of developing heart disease.
- <u>Protein</u> helps build hair, finger and toe nails, and muscles. Good sources of protein include lean meats, beans and legumes, dairy products, and plant-based foods such as tofu and tempeh.
- Sodium is salt. The body needs salt, but too much can raise health risks to the heart and kidneys. Salt can be added during processing, cooking, or at the table to change the way food.

# Transition Skills Activities 2 (TSA 2) Second Edition!

Aligned to the TSI 2 assessments and easily accessible from the Digital Resource Library, the TSA 2 provides instructional activities to support transition goals.

- 180 differentiated activities across four skill areas: Employment, Independent Living, Community Participation, and Postsecondary Skills
- Suggestions for adapting content to accommodate learner variability
- Digital teaching resources in PDF format for downloading, projecting, printing, or posting to a learning management system (LMS)

Get started for **\$129** per teacher for a one-year license.

.....

#### **Everything you need to support successful transitions**

Resource Library							
Program Subject BRIGANCE Transition Program Implementation		Classroo	m Resources				
	Whole Class						
	Teacher-Facing Ad	ctivities 3	Reproducibles	<b>4</b> st	udent Worksheets		
Unit 1: Postsecondary Pathways				V			
Section 1: Educational and Career Interest	s						
Unit 2: Employment							
Section 2: Employment Applicat	ions					_	
Section 3: Government Employn	nent Forms			•			
•••							
Select the icon <b>resources</b> that							
Section 3: Government Employment	nt Forms	E	)				
	Government Employment Forms (Full Section)	Activity 1: Identifying and Protecting	Activity 2: Understanding Abbreviations	Activity 3: Getting Ready to Apply for a	Activity 4: Filling Out an Application for a Social Security Card	Activity 5: Filling Out Cativity 5: Filling O	Activity 6: Filing Out Employment Form W-

#### **Managing a Budget**

Savings

#### Managing a Budget

#### **OVERVIEW**

In these activities students learn and practice skills needed to manage a budget. They read price charts, calculate sales tax, distinguish needs from wants, and create a personal budget.

#### SKILLS

- · Read and interpret the information on a price chart
- Calculate sales tax
- Distinguish between needs and wants
- Recognize the purpose of budgeting
- Make a basic sample budget
- Identify the steps necessary to develop a personal budget

#### ALIGNMENT WITH TRANSITION SKILLS INVENTORY 2

G-5 Computing Totals for Purchases G-11 Budgeting and Banking

#### **Class Discussion Questions** and **Vocabulary**

support students in accessing key lesson concepts.

Vocabulary					
Afford	Expenses	Price			
Budget	Fare	Rate			
Discretionary	Income	Sales tax			

Class	Discussion	Questions

Net income

• What is a budget?

Employee

- · What are ways that you can earn money?
- · What are some things that you must buy in order to live?
- · Why is it a good idea to save some money from every paycheck?
- How can you keep track of the money that you spend?

τιτιε with th practice in r ticket price.

Ask questio For example

- How mu
- Who can under 2)
- · How mu for yours
- · How mud 70-year-o grandchi
- 3. Tell the stuc price chart names of di the student others. Hav

2

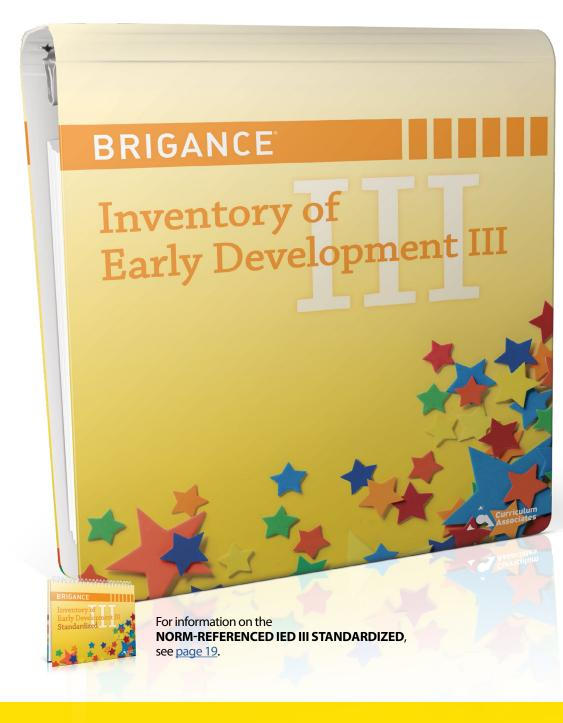
Lesson plans include step-by-step instructions to guide teachers through each activity.

	Managing a Budget	
Charts with Prices	<ol> <li>Have the students read the public transportation fare chart's title and the column headings, and tell what the chart shows. Ask questions about</li> </ol>	
et the information on a ces and Bus Fares" with Prices" student	<ul> <li>details in the chart. For example:</li> <li>How do you decide whether you want a one-way ticket or a round-trip ticket? (<i>lt depends on whether you want to come back to your starting point.</i>)</li> <li>How much would it cost a student in the class to</li> </ul>	
ive ideas about the prices of	<ul> <li>How much would it (cost a student in the class to take a one-way trip? (\$2.50)</li> <li>How much does it cost for a mother and her 10-year-old child to take a one-way trip? (\$4.25)</li> </ul>	
joing to a movie, taking public ng at a fast-food restaurant, and gestions to explain that es helps people make decisions	<ul> <li>If you plan to return to your starting point, why is it better to buy a round-trip ticket than two one-way tickets? (<i>The round-trip costs less.</i>)</li> </ul>	
g. the "Movie Ticket Prices and ible or project it during e movie theater's price chart	5. Tell the students to imagine that they have \$10 to spend. Have them use both price charts to decide whether they can buy a ticket at the Sunset Movie Theater, take a trip on the Bluebell Bus, or do both. Discuss the reasons for their choices.	
ugerits. Use the chart to give ing across each row to determine a bout details in the chart.	<ol> <li>Distribute copies of the "Reading Charts with Prices" student worksheet. Encourage the students to complete the items independently. Provide support as needed.</li> </ol>	
a ticket for an adult? ( <i>\$10</i> ) a movie without paying? ( <i>a child</i> vould you have to pay for a ticket ( <i>\$8</i> )	Possible Adaptations This activity may be adapted in many ways to accommodate individual student differences. One possible adaptation might be using real or "play" money to illustrate the money the student can spend at the theater, on the bus, or both. Have the student	<ul> <li>Possible Adaptations provide suggestions for supporting students with a broad range of needs.</li> </ul>
vould admission cost for a grandparent with an 8-year-old (\$10)	show how they would spend the money using the charts as a guide.	
s that another common kind of vs transportation fares. Ask for the ent kinds of transportation services ve used—buses, trains, taxis, and em tell about the fares for each.	<ul> <li>Does the student understand how to use price charts?</li> <li>Can the student find and identify fees and fares in a chart?</li> </ul>	
	Managing a Budget Activity 1	

## TSA 2: Sample Pages—Teacher-Facing Activities

#### 11

Name: Date: Managing a Budget Activity 6: Developing a Personal Budget DIRECTIONS: Use the following chart to create your own monthly budget.		in:	struction or	-	ksheets	<b>lles</b> for use during to be completed or at home.		
BUDGET	PLANNER		Managin	g a Budget				
CATEGORY	MONTHLY BUDGET AMOU							
1. Monthly Take-Home (Net) Income				tanding Budgeting				
2. Necessary Expenses			Making	a Budget		Manag	ging a Budget	
Housing (Rent or Mortgage)					Activity 3: Com	Activity 3: Comparing Needs and Wants		
Utilities (Electric, Gas, Water)	ļ [	INCOME Description Amount Descr		ME EXPENSES			s Versus Wants	
Food				Description	Amoun	Neeu		
Transportation		Description	Amount	Description	Amoun			
Clothing					_	NEEDS	WANTS	
Health Care					_			
Loan Payments								
Savings					_			
Total Necessary Expenses					_			
3. Discretionary Expenses					_			
TV/Internet								
Cell Phone					_			
Entertainment (including eating out)					_			
Personal Care	Jse.				_			
Total Discretionary Expenses	for sol				_			
4. Calculate Money Remaining	Condit				_			
Total of All Expenses	and				1			
Money Remaining: Subtract the Total of All Expenses from Monthly Take-Home (Net) Income	cher Toolbox Ter				and the second se			
lanaging a Budget Activity 6	subject to the Tea				a Taoacta			
Student Worksheets are f to easily post to an appro print for in-class use.	- X	TOTAL:		TOTAL:				
	8	Managing a Budget Activity 4		1				
					in the second	Managing a Budget Activity 3		



# Inventory of Early Development III (IED III) Criterion-Referenced Assessment

The IED III is a comprehensive collection of more than 100 developmental assessments that make it easy to assess the educational strengths and needs of students functioning from birth up to developmental age 8.

- Determine present level of performance.
- Develop goals and objectives for ongoing IEPs, and guide instructional planning.
- Monitor student progress.
- Support alternate assessment needs.



# Get started for **\$349** with the IED III Classroom Kit:

- IED III
- 20 Record Books
- IED III Accessories
- Durable Canvas Tote

See <u>page 24</u> for more pricing information.

# **IED III: Criterion-Referenced Assessment**

## IED III: Table of Contents

#### A PHYSICAL DEVELOPMENT: PREAMBULATORY MOTOR SKILLS.

#### Assessments

A-1	Supine Position Skills and Behaviors
A-2	Prone Position Skills and Behaviors
A-3	Sitting Position Skills and Behaviors.
A-4	Standing Position Skills and Behaviors
Compreh	ensive Skill Sequences

#### **B** PHYSICAL DEVELOPMENT: GROSS MOTOR SKILLS

#### Assessments

B-1	Standing
B-2	Walking
B-3	Stair Climbing.
B-4	Running, Skipping, and Galloping
B-5	Jumping
B-6	Hopping
B-7	Kicking
B-8	Balancing on a Beam
B-9	Catching
B-10	Rolling and Throwing
Comprehe	ensive Skill Sequences
	ental Skill Sequences

#### C PHYSICAL DEVELOPMENT: FINE MOTOR SKILLS

#### Assessments

C-1	General Eye/Finger/Hand Manipulative Skills	
C-2	Builds Tower with Blocks.	
C-3	Early Handwriting Skills.	
C-4	Copies Forms	
C-5	Draws a Person.	
C-6	Cuts with Scissors	
Comprehensive Skill Sequences.		
Sunnlemental Skill Sequences		

#### **TABLE OF CONTENTS**

Page
Table of Contents—Assessments
INTRODUCTION
The BRIGANCE® Family of Products
Introduction to the IED III.
Overview How the IED III Supports Your Program
Step-by-Step Assessment Procedures       xi         Step 1: Get Ready for Assessment       step 2: Administer the Assessments         Step 3: Record Results in the Record Book       step 4: Analyze Results         Step 5: Identify Next Steps         Evaluating Children with Special Considerations.       xxvi         Bilingual and Non-English-Speaking Children       Children with Exceptionalities
A PHYSICAL DEVELOPMENT: PREAMBULATORY MOTOR SKILLS 1
B PHYSICAL DEVELOPMENT: GROSS MOTOR SKILLS
C PHYSICAL DEVELOPMENT: FINE MOTOR SKILLS
D LANGUAGE DEVELOPMENT
E ACADEMIC/COGNITIVE: LITERACY
F ACADEMIC/COGNITIVE: MATHEMATICS AND SCIENCE
G DAILY LIVING
H SOCIAL AND EMOTIONAL DEVELOPMENT

iii BRIGANCE<sup>®</sup> Inventory of Early Development III

#### Page MILESTONE SKILLS BY DEVELOPMENTAL AGE LEVEL Developmental Age Level—Seven Years to Eight Years..... 405 Appendix A—Teacher's/Observer's Rating Form for Appendix B—History and Acknowledgments ..... 409 Appendix C—References ...... 412

#### D LANGUAGE DEVELOPMENT

#### Assessments

D-1	Prespeech Receptive Language	
D-2	Prespeech Expressive Language	
D-3	General Speech and Language Development	
D-4	Length of Sentences	
D-5	Knows Personal Information	
D-6	Follows Verbal Directions	
D-7	Identifies Pictures	
D-8	Identifies Parts of the Body	
D-9	Identifies Colors	
D-10	Understands Directional/Positional Concepts	
D-11	Understands Qualitative Concepts	
D-12	Classifies Objects into Categories	
D-13	Knows Uses of Objects	
D-14	Repeats Numbers	
D-15a	Repeats Sentences (with Picture Stimuli)	
D-15b	Repeats Sentences (without Picture Stimuli)	
D-16	Uses Plural Nouns, -ing, and Prepositions	
D-17	Uses Meaningful Language in Context	
Comprehe	ensive Skill Sequences	
Supplemental Skill Sequences		
Juppleme		

#### **Comprehensive content includes:**

- Literacy coverage, reading passages, and phonological awareness assessments
- E ACADEMIC/COGNITIVE: LITERACY

#### Assessments

E-1	Response to and Experience with Books
E-2	Identifies Common Signs
E-3	Blends Word Parts into One Word
E-4	Identifies Blended Word Parts as Words
E-5	Auditory Discrimination
E-6	Visual Discrimination
E-7	Recites Alphabet.
E-8a	Matches Uppercase Letters
E-8b	Identifies Uppercase Letters
E-9a	Matches Lowercase Letters
E-9b	Identifies Lowercase Letters
E-10	Prints Uppercase Letters in Sequence
E-11	Prints Lowercase Letters in Sequence
E-12	Prints Uppercase Letters Dictated
E-13	Prints Lowercase Letters Dictated
E-14	Prints Personal Information
E-15	Identifies Rhymes
E-16	Segments Words into Word Parts
E-17	Identifies Beginning Sounds
E-18	Matches Beginning Sounds and Letters with Pictures
E-19	Identifies Blended Phonemes as Words
E-20	Deletes Word Parts and Phonemes in Words
E-21	Reads Basic Vocabulary Words
E-22	Reads Number Words
E-23	Reads Color Words
E-24	Reads Words from Common Signs
E-25a	Reads Passages at Preprimer Level—Forms A and B
E-25b	Reads Passages at Primer Level—Forms A and B
E-25c	Reads Passages at First-Grade Level—Forms A and B
E-25d	Reads Passages at Second-Grade Level—Forms A and B
E-26	Writes Simple Sentences
E-27	Quality of Printing
E-28	Word Recognition Grade Placement Test—
	Forms A and B

- 2 Math coverage, including assessments for sorting and solving word problems
- 3 Engaging science assessments
- Extensive social and emotional development section

#### F ACADEMIC/COGNITIVE: MATHEMATICS AND SCIENCE

#### Assessments

	F-1	Understands Number Concepts
	F-2	Counts by Rote.
	F-3	Compares Different Amounts
	F-4	Identifies Shapes.
	F-5	Sorts Objects (by Size, Color, Shape)
	F-6	Recognizes Quantities.
	F-7	Matches Quantities with Numerals
	F-8	Understands Ordinal Position
	F-9	Reads Numerals
	F-10	Knows Missing Numerals in Sequences
	F-11	Writes Numerals in Sequence
	F-12	Writes Following and Preceding Numerals
	F-13	Writes Numerals Dictated
	F-14	Solves Word Problems
	F-15	Determines Total of Two Sets
	F-16a	Knows Addition Facts
	F-16b	Adds Numbers
	F-17a	Knows Subtraction Facts.
	F-17b	Subtracts Numbers
	F-18a	Knows Money (United States)
	F-18b	Knows Money (Canada)
	F-19	Understands Time and Reads a Clock
	F-20	Understands Weather Concepts
	F-21	Understands the Five Senses
7	F-22	Distinguishes Between Living and Non-Living Things.
	F-23	Identifies Plants and Animals.

#### G DAILY LIVING

#### Assessments

#### Self-help Skills

G-1	Feeding/Eating
G-2	Undressing
G-3	Dressing
G-4	Unfastening
G-5	Fastening
G-6	Toileting
G-7	Bathing
G-8	Grooming
Indep	endent Living Skills
G-9	Knows What to Do in Different Situations
G-10	Knows What Community Helpers Do
G-11	Knows Where to Go for Services
Comprehe	ensive Skill Sequences
Suppleme	ental Skill Sequences

#### H SOCIAL AND EMOTIONAL DEVELOPMENT

#### Assessments

	H-1	Relationships with Adults	
	H-2	Play and Relationships with Peers	
7	H-3	Motivation and Self-Confidence	
	H-4	Prosocial Skills and Behaviors	
Cc	Comprehensive Skill Sequences		

## IED III: Table of Contents

F Academic/Co	ognitive: Mathem	hatics and Science	e (continued)		
Page Assessment					_
274 F-11 Writes I	Numerals in Seque	<b>Ence</b> (Circle all numerals pri	ior to the first mistake.)	•	The BRIGANCE color-coded
	uence from memory to:			-	recordkeeping system
	30 40 50 60 7				ensures accurate assessment
NOTES:					results and allows tracking of
					skills mastery in the student's
		1. NT 1			ED III Record Book over time.
	Following and Pre	ceding Numerals			
1. Writes numeral that <sup>6-3</sup> 2 3 1 4	t follows a given numeral 6 5 8 10 9	7 12 11 <sup>7-6</sup>			
2. Writes numeral that	t precedes a given numeral 6 5 8 10 9				
NOTES:					-
277 E 13 Writes N	Numerals Dictated	1			-
		L			
On request, writes nun <sup>6-3</sup> 5 10 20 40	$60  ext{ 80  ext{ 100}}^{8-0}$				
279 F-14 Solves V	Word Problems				
A. 4 dogs and 3 tennis balls	B. 6 children and	C. 3 children and 7 bikes	D. 20 rabbits and 19 carrots	E. 16 children and 20 cupcakes	
4-1 (no)	3 caps 3 (no) (3) (3)	5-05) (yes)	<sup>6-0</sup> 7. (no)	<sup>7-0</sup> 9 (yes)	
		<u>(yes)</u>	8. (1)	10 (4)8-0	
NOTES:					
					-
F Academic/Cognitive: Mather	matics and Science				35

#### **D-3** General Speech and Language Development

#### Overview

This assessment focuses on the student's vocabulary development, complexity of speech, and ability to speak in phrases and sentences.

#### SKILL

Uses words and combines them into phrases and sentences to communicate

#### ASSESSMENT METHODS Observation or Interview

#### MATERIALS

Although no specific materials are needed, toys, pictures, and puzzles may be helpful in eliciting responses from the student.

#### SCORING INFORMATION

- Record Book: Page 14
- · Give credit for each yes response. See the specific Criteria for some skills.
- Stop after three consecutive no responses.

#### BEFORE ASSESSING

Review the Notes at the end of this assessment for additional information

#### AFTER ASSESSING

96

- To write an IEP, use the Objective for Writing IEPs at the end of this assessment.
- To find related instructional activities, see the BRIGANCE Readiness Activities

#### **Directions for Assessment: Observation or Interview**

Observe the student in a natural social setting or engage the student in a conversation that will elicit relevant responses from him/her. For each item, ask yourself the question that follows the skill, or interview the parent/caregiver to assess the student's general speech and language development.

#### Say: Tell me about 's speech. What are some words or sentences he/she uses?

To elicit additional information about specific skills, ask the question that follows the skill. Rephrase the questions as needed and make the interview as informal as possible.

<sup>1-0</sup>1. Says the word *mama* or *dada* with meaning

#### Ask: Does use family name) inc

Note: This may be a sens with the student.

#### 2. Savs real words (at le or dada)

#### Ask: Does sav

- Which words do Or say to the parent/care to say any words he
- to prompting by the pare Criteria: Give credit if the

#### than mama or dada or is

- Notes:
- You may wish to recor
- the student says in the This response may also

D-3 Gene

#### BRIGANCE® Inventory of Early Development III

Student assessment results translate directly into individualized instructional plans with measurable goals and clear objectives for writing IEPs.

#### Multiple assessment methods allow for flexible administration.

#### User-friendly directions guide teachers step by step through an assessment.

#### **Objective for Writing IEPs**

- (date) , when provided with the appropriate stimuli, By\_ (student's name) will
- (list as appropriate)
- 1. say the word mama or dada with meaning.
- 2. say real words (at least one word other than mama or dada).
- 3. have an expressive vocabulary of at least ten words.
- 4. call at least one person by name.
- 5. respond with yes or no to questions regarding his/her wants
  - or needs.
- repeat phrases.
- 7. have an expressive vocabulary of at least twenty-five words.
- 8. use two or three words in combination.
- 9. use the word no to indicate refusal.
- 10. use subject-predicate phrases.<sup>†</sup>
- 11. ask for food when hungry 12. refer to self by name.<sup>†</sup>
- 13. use words ending in s to indicate more than one.
- 14. use words with the suffix -ing.
- 15. use personal pronouns I and me.
- 16. have at least 50% of speech intelligible.
- 17. have a mean length utterance (MLU) of 2 or more.<sup>†</sup>
- 18. vocalize toileting needs.
- 19. use the words my and mine to indicate possession.
- 20. use past tense.
- 21. ask simple questions.
- 22. have a mean length utterance (MLU) of 3 or more.<sup>†</sup>
- 23. have at least 75% of speech intelligible.

BRIGANCE<sup>®</sup> Inventory of Early Development III

- 24. respond to simple yes or no questions related to visual information.
- 25. use possessive nouns.
- 26. use pronouns to refer to others.
- 27. ask "where" questions.
- 28. ask "why" guestions frequently.
- 29. use simple sentences with pronouns.
- 30. answer "who" questions.
- 31. use negative phrases.

39. use irregular plural nouns. 40 use some conjunctions 41. define simple words.

34. answer "why" questions.

38. answer "where" questions.

35. ask "when" questions.

36. ask "how" questions.

- 42. ask definition of words
- 43. describe differences between objects.

32. have at least 90% of speech intelligible.

37. use prepositions (other than in and on).

33. relate an experience of three events or more with some

understanding of sequence and ending/closure.

- 44. describe similarities in objects.
- 45. participate in a conversation by taking turns.
- 46. exhibit reciprocity and maintain the topic of a conversation.
- 47. use words related to sequence.
- 48. use the words tomorrow and yesterday.
- 49. answer the telephone, take simple message, and deliver it.
- 50. verbally share experiences or items with a group of classmates such as during "Show-and-Tell."
- 51. answer "when" questions.
- 52. have 100% of speech intelligible

<sup>†</sup>This is a disappearing behavior. Some behaviors are present only at the early stages velopment and disappear during later stages

D-3 General Speech and Language Development

# Language Development



#### **Comprehensive Skill Sequences**

#### Student's Name:

#### D-1C PRESPEECH RECEPTIVE LANGUAGE

See pages 86–89 for assessment procedures for the milestone or primary skills (those skills in **bold** print below) that appear in D-1 Prespech Receptive Language. The numeral in parentheses that follows a milestone skill indicates the item number of the skill in the assessment and in the *Record* Book. The additional skills listed below are considered intermediate or secondary skills. Using the sequence of combined milestone and intermediate skills can allow you to conduct a more comprehensive assessment and can show a student's ongoing proaress toward mastery of milestone skills.

#### <sup>0-0</sup> 1. Startles to loud noise (1)

- 2. Quiets motor activity in response to sound
- <sup>0-1</sup>3. Notices faces of others (2)
- Stops crying when someone enters room (3)
- Responds with a smile or coo to friendly speech and handling (4)
- Visually follows and reacts to bright colors, lights, movements, and objects (5)
   Shows interest in watching people's faces
- when spoken to <sup>64</sup> 8. Anticipates feeding at sight of food (breast. bottle, solid food) (6)
- 9. Turns head to find sound (7)
- <sup>0-6</sup> 10. Shows understanding of some words (e.g., bye-bye, mama) (8)

 
 11. Holds out or raises arms when a parent/ caregiver says Come here or Up (9)
 28

- 12. Responds differently to different sounds (e.g., telephone, barking dog, car horn)
- 13. Responds with a frown to angry voice
- 14. Repeats a performance laughed at
- 0.7 15. Responds to own name (10)
  16. Looks at named objects or people (11)
- Smiles or laughs when looking at parent/caregiver (12)
- <sup>0-9</sup> 18. Responds to the word *no* or to a negative vocal tone (13)
- Listens selectively to familiar words
   20. Follows directions accompanied by conventional gestures (14)
- 21. Listens to tick of watch 22. Begins to link object to functional
- relationship (e.g., spoon/food, comb/hair) 23. Understands six words
- 24. Understands the request *Give me* . accompanied by gesture (15) <sup>1-3</sup> 25 Gestures in response to "where"
- questions (16) 26. Points to familiar objects when
- requested (17) <sup>1-6</sup> 27. Uses consistent vocalizations for object
- (e.g., says *vroom* for car, says *moo* for cow) (18)

Helpful Comprehensive Skill Sequences break down skills for monitoring incremental progress and provide developmental age levels to help teachers and parents know which skills to look for and support next.  Attends to person speaking to him/her
 Understands concept of more (e.g., responds appropriately to questions such as *Do you* want more?)
 Understands at least forty words

Date:

Responds to request for play actions
 Points to some body parts when requested<sup>1-6</sup>

#### Student's Name:

#### D-3C GENERAL SPEECH AND LANGUAGE DEVELOPMENT

See pages 96–102 for assessment procedures for the milestone or primary skills (those skills in **bold** print below) that appear in D-3 General Speech and Language Development. The numeral in parentheses that follows a milestone skill indicates the item number of the skill in the assessment and in the *Record Book*. The additional skills listed below are considered intermediate or secondary skills. Using the sequence of combined milestone and intermediate skills can allow you to conduct a more comprehensive assessment and can show a student's ongoing progress toward mastery of milestone skills.

- 1-01 Says one word
- Says the word mama or dada with meaning (1)
- 3. Says two words
- 4. Says real words (at least one word other than *mama* or *dada*) (2)
- 5. Has an expressive vocabulary of at least six words
- 6. Uses a single word in combination with a gesture to ask for objects
- 7. Has an expressive vocabulary of at least ten words (3)
- 8. Calls at least one person by name (4)
- Responds with yes or no to questions regarding his/her wants or needs (5)
   Repeats phrases (6)
- <sup>1-6</sup>1). Uses abbreviated or telescopic sentences
- 12. Responds with *yes* or *no* to simple *yes* or *no* questions

- 13. Has an expressive vocabulary of at least twenty-five words (7)
- 14. Uses two or three words in combination (8)
- 15. Uses the word *no* to indicate refusal (9)
- 16. Uses subject-predicate phrases †(10)
- 17. Asks for water when thirsty
- 18. Uses article before noun (e.g., *the dog, a cat*)
- 19. Asks for food when hungry (11)
- 20. Refers to self by name †(12)
- 21. Uses words ending in s to indicate more than one (13)
- 22. Uses words with the suffix -ing (14)
- <sup>2-0</sup>23. Uses personal pronouns *I* and *me* (15)
- 24. Produces all vowels clearly
- 25. Includes all initial consonants
- 26. Uses all speech sounds
- 27. Produces diverse and complex syllables
- 28. More than 50% of speech is intelligible (16)
- 29. Imitates three-syllable words
- 30. Asks for food at table
- 31. Uses the words *no* and *not* in combination with other words
- 32. Has a mean length utterance (MLU) of 2 or more (e.g., *daddy go*)<sup>†</sup> (17)
- 33. Has an expressive vocabulary of at least 200 words
- 34. Refers to self by pronoun (e.g., me do)
- 35. Asks for another (e.g., another cracker)

36. Can sing phrases of songs (often not on pitch)

Date:

- 37. Uses facial expressions, gestures, and body movements for communication
- Responds appropriately to questions involving choices (e.g., *Do you want* a cracker or an apple?)
- 39. Vocalizes toileting needs (18)
- 40. Uses the words *my* and *mine* to indicate possession (19)
- 41. Uses past tense (20)
- 42. Asks simple questions (21)
- 43. Uses his or her to indicate possession
- <sup>2-6</sup>44. Has a mean length utterance (MLU) of 3 or more (e.g., *Mama go work*)<sup>†</sup>(22)
- 45. At least 75% of speech is intelligible (23)
- 46. Can talk briefly about what he/she is doing
- 47. Imitates adult phrase heard on previous occasion
  48. Perspande to simple yes or no question
- 48. Responds to simple *yes* or *no* questions related to visual information (24)
- 49. Uses possessive nouns (25)
- 50. Uses pronouns to refer to others (26)
- 51. Has expressive vocabulary of at least 400 words
- 52. Uses prepositions in and on
- 53. Shows frustration if not understood
- 54. Enjoys use of telephone, but may be unable to sustain long conversation
- 55. Uses adjectives (e.g., blue, pretty, new)

<sup>†</sup>This is a "disappearing" behavior.

Development

Language

**Comprehensive Skill Sequences** 

148 BRIGANCE<sup>®</sup> Inventory of Early Development III ©Curriculum Associates, LLC

# BRIGANCE Inventory of Early Development III Standardized

# Inventory of Early Development III (IED III) Standardized Norm-Referenced Assessment

The norm-referenced IED III Standardized streamlines assessment and provides standardized scores across key developmental domains.

IED III standardization and validation studies reflect:

- Normative data based on a nationally representative sample
- Strong test-retest and inter-rater reliability
- Significant content-, construct-, and criterion-related validity

#### Get started for \$349 with the IED III Standardized Kit:

- IED III Standardized Inventory
- Standardization and Validation Manual
- 20 Standardized Record Books
- IED III Accessories
- Durable Canvas Tote

See <u>page 24</u> for more pricing information.

For information on the CRITERION-REFERENCED IED III, see page 13.

# IED III Standardized: Norm-Referenced Assessment

The 55 norm-referenced assessments cover skills in five key domains and align to the college and career readiness standards as well as other state standards.

#### TABLE OF CONTENTS Page Table of Contents—Assessments ...... iv INTRODUCTION Introduction to the IED III Standardized D ACADEMIC SKILLS/COGNITIVE DEVELOPMENT: LITERACY......83 Standardization and Validation ......x Step-by-Step Assessment Procedures APPENDICES Appendix A: History of BRIGANCE® ..... 158 Evaluating Children with Special Considerations Appendix B: Acknowledgments ...... 159 Appendix C: Determining Rounded Chronological Age ..... 160 Appendix D: Assessments to Administer by Age Range. . . . . . . . 161 Appendix E: BRIGANCE® Program-level Implementation Decisions . . 164 Appendix F: References ...... 165 Appendix G: Standardization Study Sites ..... 169 A PHYSICAL DEVELOPMENT: GROSS MOTOR Assessments A-1 Early Gross Motor Skills A-2 Standing ..... A-3 Walking, Skipping, and Galloping .... A-4 Jumping and Hopping ..... A-5 Stair Climbing ..... A-6 Rolling, Throwing, and Catching .... B PHYSICAL DEVELOPMENT: FINE MOTOR Assessments B-1 Early Fine Motor Skills ..... B-2 Builds Tower with Blocks **Extensive content includes:** B-3 Visual Motor Skills Draws a Person B-4 Preliteracy and early literacy assessments B-5 Prints Personal Information . . . . . . .

- 2 Broadened mathematics coverage
- 3 Expanded social and emotional development section

#### C LANGUAGE DEVELOPMENT: RECEPTIVE AND EXPRESSIVE

#### Assessments

C-1	Early Receptive Language Skills
C-2	Early Expressive Language Skills
C-3	Identifies Pictures
C-4	Identifies Parts of the Body (Receptive)
C-5	Understands Verbal Concepts
C-6	Follows Verbal Directions
C-7	Knows Uses of Objects
C-8	Identifies Colors (Receptive)
C-9	Repeats Sentences
C-10	Identifies Parts of the Body (Expressive)
C-11	Identifies Colors (Expressive)
C-12	Verbal Fluency
C-13	Articulation
C-14	Uses Grammar and Language in Context

#### D ACADEMIC SKILLS/COGNITIVE DEVELOPMENT: LITERACY ...

#### Assessments

Page

Contents

of

Table

Table of Contents

D-1	Experience with Books and Text
D-2	Recites Alphabet
D-3	Visual Discrimination
D-4	Identifies Uppercase Letters
D-5	Familiarity with Sounds: Phonological Awareness
D-6	Auditory Discrimination
D-7	Familiarity with Sounds: Phoneme Manipulation
D-8	Reads Words from Common Signs
D-9	Word Recognition.
	5

#### E ACADEMIC SKILLS/COGNITIVE DEVELOPMENT: MATHEMATICS

#### **Assessments**

Assessme	ents
E-1	Understands Number Concepts
E-2	Counts by Rote
E-3	Compares Different Amounts
E-4	Sorts Objects (by Size, Color, Shape)
E-5	Matches Quantities with Numerals
E-6	Reads Numerals
E-7	Solves Word Problems
2 E-8	Knows Missing Numerals in Sequences
E-9	Adds Numbers
E-10	Subtracts Numbers

#### F ADAPTIVE BEHAVIOR: DAILY LIVING .....

#### Assessments

F-1	Eating
F-2	Dressing and Undressing
F-3	Toileting and Bathing
F-4	Knows Personal Information

#### G SOCIAL AND EMOTIONAL DEVELOPMENT.....

#### **Assessments**

 5055111	
G-1	Relationships with Adults (younger than 3 years)
G-2	Play and Relationships with Peers (younger than 3 years)
G-3	Motivation and Self-Confidence (younger than 3 years)
G-4	Prosocial Skills and Behaviors (younger than 3 years)
G-5	Relationships with Adults (3 years through 7 years)
G-6	Play and Relationships with Peers (3 years through 7 years)
G-7	Motivation and Self-Confidence (3 years through 7 years)
G-8	Prosocial Skills and Behaviors (3 years through 7 years)

#### © 2024 Curriculum Associates, LLC. All rights reserved. | 03/24 0K | 2294425

B-6 Writes Numerals in Sequence . . . . . .

B-8 Quality of Printing .....

B-7

Prints Uppercase Letters in Sequence .

#### D-5 Familiarity with Sounds: Phonological Awareness

#### Overview

This assessment focuses on the development of the child's early phonological awareness skills.

#### SKILLS

- · Orally blends two words into one word
- Identifies rhymes
- · Orally segments words into word parts (syllables)

#### ASSESSMENT METHOD Performance

MATERIALS

#### Page C-95

Blank sheets of paper if needed

#### SCORING INFORMATION

- Standardized Record Book: Page 16
- Entry: 3+ years
- Basal: None
- Ceiling: None

#### NOTE

If the child has difficulty focusing on a single row, cover the other rows with blank sheets of paper.

#### AFTER ASSESSING

To write an IEP, use the Objectives for Writing IEPs at the end	
of this assessment.	



User-friendly page design makes it easy to navigate assessment procedures.

#### **Directions for Assessment**

This assessment is made up of three different phonological skills. For each of these skills, use the specific directions given. Administer all items.

#### Blends Two Words into One Word

Beginning with an example.

Say: I am going to say two words. Then I want you to say them together to make one word. For example, if I say air . . . plane, you would say airplane. Let's begin.

**E-4** 

- 1. base ball baseball
- Say: The next words are base ... ball. Pause for the child's response (haseball)

#### 2. sail boat - sailboat

Say: The next words are

#### Pause for the child's respo Overview

- 3. cup cake cupcake
  - This assessment focuses on the child's ability to sort objects by one, two, and three attributes. Say: The words are cup

opment: Literacy

Sorts Objects (by Size, Color, Shape)

2 large red circles\*

#### Pause for the child's respo SKILL

Sorts objects by one, two, and three attributes

#### ASSESSMENT METHOD

Performance

#### MATERIALS

- Sixteen simple objects, varying by size, color, and shape
- 2 small red circles\*
- 2 small blue circles\* 2 large blue circles\* 2 large red squares\*
- 2 small red squares\* 2 large blue squares\* 2 small blue squares\*
- \* included in the IED III Accessories Kit

#### D-5 Familiarit SCORING INFORMATION

- Standardized Record Book: Page 20
- Entry: For 3 years, start with item 1. For 5+ years, start with item 3.
- Basal: Two in a row correct If the child does not reach a basal, drop back to the earlier Entry
- and begin with the item indicated. Ceiling: Two in a row incorrect

#### **Objective for Writing IEPs**

By \_\_\_\_\_(date) \_\_\_\_, when shown sixteen objects that vary by three attributes, size, color, and shape, (child's name) will

- (list as appropriate)
- 1. sort the objects by one attribute. 2. sort the objects by two attributes.
- 3. sort the objects by three attributes.
- 113 BRIGANCE® IED III Standardized

#### Explicitly stated standardized directions ensure consistent administration.

#### Directions for Assessment

Arrange the sixteen objects in a random array on the table in front of the child.

#### Sorts by one attribute

#### Say: I want you to sort these (name of objects) for me.

#### 1. Say: Put all the blue ones in a group.

Pause for the child's response. Return the objects to the group and arrange the sixteen objects in a random array in front of the child

2. Say: Now put all the small ones in a group.

Pause for the child's response. Return the objects to the group and arrange the sixteen objects in a random array in front of the child.

#### Sorts by two attributes

3. Say: Now put all the large blue ones in a group.

Pause for the child's response. Return the objects to the group and arrange the sixteen objects in a random array in front of the child.

4. Say: This time put all the small circles in a group.

Pause for the child's response. Return the objects to the group and arrange the sixteen objects in a random array in front of the child.

#### Sorts by three attributes

5. Say: This time put all the large red circles in a group. Pause for the child's response. Return the objects to the group and arrange the sixteen objects in a random array in front of the child.

6. Say: Now put all the small blue squares in a group. Pause for the child's response.

E-4 Sorts Objects (by Size, Color, Shape)

# IED III Standardized: Literacy and Mathematics Assessments

Academic Skills/Cognitive Development: Mathematics

<form></form>		E Academic Sk	ills/Cognitive Development: M	athematics (cont	inued)				
Port each assessment       Pure with the second secon	Basal and Ceiling		Assessment						
I A advent Skill/Cognitive Development Mathematics          1<	-	<ul> <li>For 3 years, start with item 1.</li> <li>For 5+ years, start with item 3.</li> <li>Basal: 2 in a row correct</li> </ul>	Sorts by one attribute 1. blue 2. small Sorts by two attributes 3. large blue 4. small circles Sorts by three attributes 5. large red circles	<b>ape)</b> [page 135]	/6				
Entry       Program Start with ments       Program Start with with ments       Program Start with with ments       Program Start with with with with with with with wit		NOTES:							
20       E Academic Skills/Cognitive Development: Mathematics         20       E Academic Skills/Cognitive Development: Mathematics		<ul> <li>For 3 years, start with item 1.</li> <li>For 5 years, start with item 4.</li> <li>For 6+ years, start with item 8.</li> <li>Basal: 3 in a row correct</li> </ul>	1. 2         6. 7           2. 1         7. 8           3. 4         8. 6           4. 3         9. 10	IED III S					
SEESSMENTS       E-1       Understands Number Concepts       /7         Entry: 3- yeas       E-6       Reads numerals to 5         Bask: One entire block of numerals to 10       E-4       SeeSSMENTS       E-1       Understands Number Concepts       /7		NOTES:		SUBDOMAIN	ΜΑΤΗΕΜΑΤΙCS	RAW SCORE	SCALED SCORE		
Entry: 3- year     E-6 Reads Numerals to 5     1. Reads numerals to 10       Immedia correction centre block of numerals to 10     1. Reads numerals to 10       Immedia correction centre block of numerals to 10     1. Reads numerals to 20       Immedia correction centre centre     1. Reads numerals to 20       Immedia correction centre centre     1. Reads numerals to 20       Immedia correction centre centre     1. Reads numerals to 20       Immedia correction cent							Арреник А		
Entry: :- years   Backs One entrie Root of annere als: One entries Roo					E-2 Counts by Rote				
Basis One entire block of numerals to 20   I. Reads numerals to 20   In a work of which the dilid des not receive credit   NOTES:					E-3 Compares Different Amounts				
20       E Academic Skills/Cognitive Development: Mathematics         20       E Academic Skills/Cognitive Development: Mathematics			1. Reads numerals to 5 2. Reads numerals to 10		E-4 Sorts Objects (by Size, Color, Shape)				
20       E Academic Skills/Cognitive Development: Mathematics         20       E Academic Skills/Cognitive Development: Mathematics		numerals correctly named	3. Reads numerals to 20						
does not receive credit       13       14         NOTES:       E-7. Solves Word Problems       10       15         E-9 Adds Numbers       19       15       10         E-10 Subtracts Numbers       19       10       10       10         E-10 Subtracts Numbers       19       10       10       10       10       10         E-10 Subtracts Numbers       19       10 <t< td=""><td></td><td>in a row for which the child</td><td></td><td></td><td>E-6 Reads Numerals</td><td></td><td></td><td></td></t<>		in a row for which the child			E-6 Reads Numerals				
NOTES:       E-8 Knows Missing Numerals in Sequences       /12       Image: ComPOSITE ComPOSITE E-9 Adds Numbers       /9         20       E Academic Skills/Cognitive Development: Mathematics       Image: ComPOSITE E-9 Adds Numbers       /6       Image: ComPOSITE E-9 Adds Numbers       /6         20       E Academic Skills/Cognitive Development: Mathematics       Image: ComPOSITE E-9 Adds Numbers       /6       /6       /6 <td></td> <td>does not receive credit</td> <td></td> <td></td> <td></td> <td></td> <td></td> <td></td>		does not receive credit							
20       E Academic Skills/Cognitive Development: Mathematics         20       E Academic Skills/Cognitive Development: Mathematics         30       E Academic Skills/Cognitive Development: Mathematics         31       TOTAL DOMAIN: ACADEMIC SKILLS/COGNITIVE DEVELOPMENT         32       E Academic Skills/Cognitive Development: Mathematics         33       TOTAL DOMAIN: ACADEMIC SKILLS/COGNITIVE DEVELOPMENT         34       TOTAL Composite       Search         34       Score       Search         34       Score       Search         34       Score       Score         34       Score		NOTES:						B	
20 E Academic Skills/Cognitive Development: Mathematics TOTAL RAW SOOR TOTAL RAW SOOR								COMPOSITE	
20 E Academic Skills/Cognitive Development: Mathematics 20 E Academic Skills/Cognitive Development: E E E E E E E E E E E E E E E E E E E									
20 E Academic Skills/Cognitive Development: Mathematics TOTAL DOMAIN: ACADEMIC SKILLS/COGNITIVE DEVELOPMENT TOTAL COMPOSITE CONTIDENCE PERCENTLE EQUIVALENT INSTRUCTIONAL SUBDOMAIN & LITERACY SUBDOMAIN & MATHEMATICS SUBDOMAIN & MATHEMATICS S				_	E-10 Subtracts Numbers		(sum)	Appendix B	
TOTAL RAW SCORE     SEU CONFIDENCE SCORE     SEU CONFIDENCE SCORE     SEU Appendix E     SEU Appendix E     SEU Appendix E     SEU Appendix E     SEU Appendix E     SEU Appendix E     SUBDOMAIN SUBDOMAIN     INTERVAL     SUBDOMAIN E     Image: SCORE     SUBDOMAIN     Image: SCORE     Image: SCORE     Image: SCORE <th col<="" td=""><td></td><td></td><td></td><td></td><td>B</td><td></td><td>TOTAL SCALED SCORE</td><td>•</td></th>	<td></td> <td></td> <td></td> <td></td> <td>B</td> <td></td> <td>TOTAL SCALED SCORE</td> <td>•</td>					B		TOTAL SCALED SCORE	•
SUBDOMAIN     A LITERACY     ±		20 E Academic Skills/Cog	nitive Development: Mathematics	TOTAL DOMA			AG		
SUBDOMAIN     Image: Constraint of the second					RAW COMPOSITE SCORE SCORE	CONFIDENCE P INTERVAL	ERCENTILE EQUIVA Appendix E Appen	LENT INSTRUCTIONAL	
SUBDOMAIN     Image: Constraint of the second				SUPPOMAIN	LITERACY	<u>+</u>		<u>±</u>	
SUM OF (Å) AND (B)         * (sm)           ACADEMIC SKILLS/COONITIVE         ±         ±				SOBDOWAIN (S		+			
				SUBDOMAIN B	MATHEMATICS				
ACADEMIC SKILLS/COGNITIVE     ±     ±     ±       DOMAIN     Appendix C     -     -					SUM OF (A) AND (B)				
DOMAIN     E     E       Appendix C     -     -				AC					
					VELOPMENT pendix C				
							I		

Simple scoring produces standard scores, percentiles, and age equivalents for key skill areas and domains.

# Set Up Your BRIGANCE Special Education Implementation for Success



#### **High-Quality Professional Learning (PL)**

Our PL offerings aim to make the BRIGANCE tools easy to use and understand, so you can concentrate on keeping students progressing toward each exceptional goal.

Adaptable Content	Engaging for Educators	Flexible to Your Needs
We tune facilitation to each site—addressing the combination of BRIGANCE products you are using.	We enlist passionate former educators to create and deliver our PL to ensure it is of the highest quality.	Trainings are available as onsite sessions or virtual courses, so you can learn where and when you wish.



Learn more about BRIGANCE PL at <u>BRIGANCE.com/ProfessionalLearning</u>.

# Ordering and Pricing Information

Transition Skills Inventory 2	Price	Order #	
TSI 2 Kit (Examiner's Manual and 20 Record Books)	\$319	33576.0	<b>_</b>
TSI 2 Examiner's Manual	\$239	31648.0	(8
	\$5.99 (single)	31549.0	Mo Fri
TSI 2 Record Books (Examiners use one TSI 2 Record Book per student for recording assessment results.)	\$99.99 (20-pack)	31964.0	
(Learniners use one rol 2 necord book per student for recording assessment results.)	\$469 (100-pack)	31965.0	J

Transition Skills Activities 2	Price	Order #
TSA 2 Digital Resource Library (one-year subscription)	\$129 per educator	35210.0

Inventory of Early Development III	Price	Order #
<b>IED III Classroom Kit</b> (criterion-referenced IED III Examiner's Manual, 20 Record Books, IED III Accessories, durable canvas tote)	\$349	14285
IED III Examiner's Manual (criterion referenced)	\$229	14274
IED III Pasard Paaks (suitarian referenced)	\$39 (10-pack)	14283
IED III Record Books (criterion referenced)	\$359 (100-pack)	14284
IED III Standardized Kit (IED III Standardized Examiner's Manual, Standardization and Validation Manual, 20 Standardized Record Books, IED III Accessories, durable canvas tote)	\$349	14291
IED III Standardized Examiner's Manual	\$189	14288
IFD III Stendendined Decend Decke	\$39 (10-pack)	14289
IED III Standardized Record Books	\$359 (100-pack)	14290
IED III Standardization and Validation Manual (includes research and scoring information)	\$59	14292
IED III Accessories Kit (criterion referenced and standardized)	\$69	9567

# **To Order:**

(800) 225-0248 Mon.-Thurs. 8:30 a.m.-7 p.m. Fri. 8:30 a.m.-5 p.m. ET

#### ©sefaisossA mulusirruS


153 Rangeway Road North Billerica, MA 0.1862-2013 (800) 225-0248 (US & Canada) Curriculumssociates.com

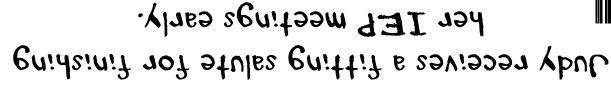
T∃ .m.q 2-.m.6 0£:8 .in٦

(800) 225-0248 Mon.-Thurs. 8:30 a.m.-7 p.m.

To Order:

To see the entire family of BRIGANCE Special Education and Early Childhood products, request a meeting with your rep at BRIGANCE.com/MeetRep.







blook 2'1A

See More Al's World at BRIGANCE.com/Als-World

©2024 Curriculum Associates, LLC. MII rights reserved. | 03/24 0K | 2294425